Meet the millennias

Social media, entertainment, and purchase journey trends

GWI

In this report

This report dives into the world of millennials (consumers aged 27-40), showcasing their attitudes, media habits, and how brands can engage with this generation.

- 05 Discover our data
- 07 Key insights
- O9 The makeup of millennials
 How are millennials getting on in life?
 What makes them different to Gen Z
- 17 Entertainment & media

 How much time do millennials spend online?

 What types of media do they consume?
- 35 **Social media**What platforms do millennials use most? What kind of content do they want on social media?
- 47 **How to engage millennials**What influences millennials' purchase behavior? What do they want from brands?
- 55 More from GWI
- 57 Appendix
- 59 Notes on methodology

Click the dots

T

to navigate

Methodology & definitions

All figures in this report are drawn from GWI's online research among internet users aged 16-64, or 16+. Our figures are representative of the online populations of each market, not its total population. Note that in many markets in Latin America, the Middle-East and Africa, and the Asia-Pacific region, low internet penetration rates can mean online populations are more young, urban, affluent, and educated than the total population.

Each year, GWI interviews over 970,000 internet users aged 16-64 in 52 markets via an online questionnaire for our Core data set. A proportion of respondents complete a shorter version of this survey via mobile, hence the sample sizes presented in the charts throughout this report may differ as some will include all respondents and others

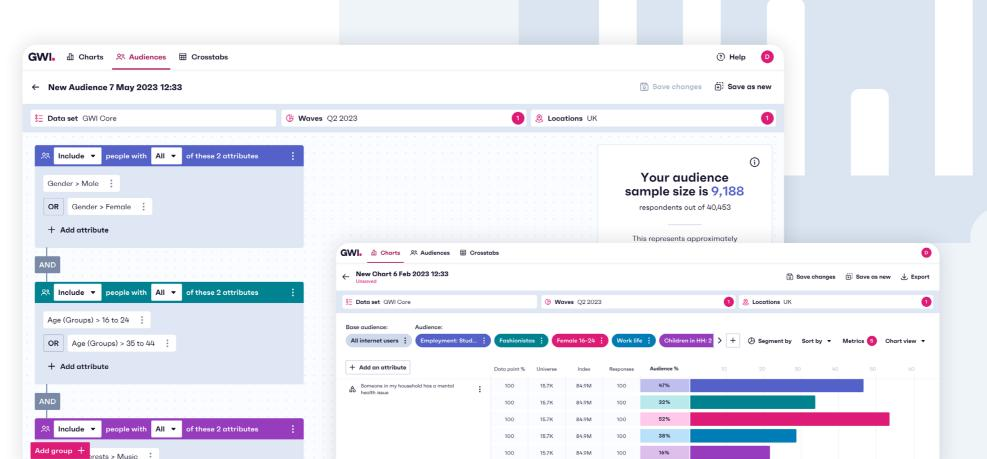
will include only respondents who completed GWI's Core survey via PC/laptop/tablet.

When reading this report, please note that we focus on data from our ongoing global quarterly research, but also refer to our monthly Zeitgeist studies across 12 markets, and our GWI USA data set, which surveys over 20,000 internet users in the US aged 16+each quarter.

Throughout this report, we refer to indexes. Indexes are used to compare any given group against the average (1.00), which unless otherwise stated refers to the global average. For example, an index of "1.20" means that a given group is 20% above the global average, and an index of "0.80" means that an audience is 20% below the global average.

Discover the data on our platform

Each chart from our ongoing global research in this report contains a hyperlink that will bring you straight to the relevant question on our platform, where you can investigate all data by demographics, over time, and among your own audiences.



Each of the graphs is numbered

More information can be found in the Appendix section at the end of this report

Just click this icon to explore the data on the platform

(B) Source

Information about the source and base

Base

Key insights

Millennials have grown up

The pandemic changed millennials' priorities, and more have since started a family. The number of US millennials who say raising a family is important to them has risen by 13% since 2020. This generation are focusing on what matters – finding a better balance between their work and their personal lives.

Millennials are spending 48 minutes less per day online compared to 2017. A lot has been going on, and they're feeling a bit overwhelmed and burnt out. In order to capture their attention online in this shorter window involves understanding why this change is happening, and finding their favorite online spots.

Online time is falling

Nostalgia resonates with them

Over 60% of millennials watch screen adaptations and revivals of old media. with movies being a big hit. It's important to remember that it's not always about creating something new, but reminding this generation why they connected with your brand in the first place.

They've got a competitive side

Reliability is king

Just as Gen Z are known for being social gamers, millennials' stand out most for competing online. The competitive edge drives their passion for esports, and explains their fondness for game streaming. These relatively young industries can create a lot of pitfalls for brands, so understanding how millennials engage with them is essential.

The top quality millennials value in brands is reliability. During times of economic crisis, this is more important than ever as consumers want more bang for their buck. Getting the basics right counts for a lot, especially as brand loyalty and trust wavers.

The makeup of millennials

Catching up with millennials

Over the last 8 years, millennials have developed from budding youngsters into full blown adults, with the relationships and responsibilities that come with growing up. In 2015, millennials who had started a family were firmly in the minority. Now, aged 27-40, the number of this generation who are married and have/are expecting kids has more than doubled. They're now a big part of the workforce, too. Over three-quarters of millennials are in full-time employment, a 32% increase since 2015. But are they career driven?

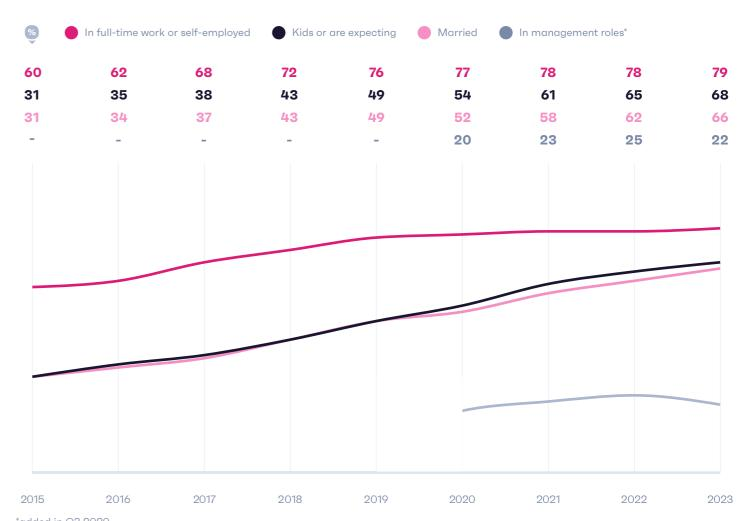
The average millennial homeowner in the US has a household income of nearly \$118,000 a year, a rise of over \$12,000 since Q2 2020

Things change quickly, and we can't discount the pandemic as a big driving factor in shifting priorities. When we look at GWI USA. the number of US millennials who say that raising a family is important to them has increased by 13% since 2020. They're less likely than Gen Z to say that being successful is important to them, and more to strive for a good worklikely to value spending

time with family. Work isn't the be-all and end-all for many, and in the US, millennials are 14% more likely than the average American life balance.

How millennials' lives have changed

% of millennials who are/have the following



*added in Q3 2020

(a) GWI Core Q1 2015-Q1 2023 (average of all waves conducted between Q1 2015-Q1 2023)

21,666,513 millennials born between 1983-1996

• • • The makeup of millennials

The differences between Gen Z and millennials

While Gen Z and millennials share similarities, they're not the same – take it from Gen Z, who are vocal about their **own identity**.

There's also a term for those on the cusp of Gen Z and millennials – **zillennials**. They're almost a class in their own right – associated with splashing out on luxuries and vacations, and propping up their income by living with their parents. And while they're becoming fairly established in the workplace, starting a family is also creeping onto their radar.

We'll start with the things the two generations have in common. Millennials were shaped by economic downfalls, institutional crises, and huge technological advancements, meaning some of the lifestyle choices, attitudes, and behaviors attributed to millennials have essentially "passed onto" the next generation.

Millennials witnessed the rise of the internet and lived through important milestones in the digital era. Gen Z then grew up knowing only a connected world, meaning they got to experience both the positives and the negatives that come with this. Both generations are more likely than average to say that using social media causes them anxiety, but Gen Z are feeling that pressure a little more. That's not to mention things like climate change or the cost of living, which play on their minds too.

But ultimately, these are two different groups. A quick look at their distinct interests reveals esports and extreme sports as the only interests they have in common. Brands need to be mindful of how these subtle differences can come into play when attempting to engage with them – one size doesn't fit all.

Despite similarities, Gen Z and millennials are unique

- (b) GWI Core Q1 2023
- 81,921 millennials aged 27-40 & 59,197 Gen Z aged 16-26



Get your copy

Gen Z in 2023
With crisis
fatigue taking
center stage,
it's no wonder
this generation
is looking to
bring back a
more carefree,
Y2K vibe.

Most distinctive interests of millennials and Gen Z, sorted by top over-index

Millennials
(aged 27-40)

Gen Z
(aged 16-26)

Esports Adventure/ extreme sports Reality TV Entrepreneurship Gambling [5] Business Cars/motoring Vegan food 倒 Investments

Celebrity news/

gossip

<u>o</u>D

(aged 16-26)

Esports

Gaming

Dance

Photography

Adventure/
extreme sport

Urban/modern art

- Fine art
- Computers/coding
- Playing sport
- Fashion

Navigating the millennial economy

First the 2008 financial crisis, and now a cost of living crisis. Millennials haven't had it easy in an economic sense – and these events are taking their toll.

In 12 markets, just over a third of millennials say they've been looking for ways to cut the costs of their bills in the last year, and around a fifth say they've gone as far as finding a second job to help save money – the highest figure of any generation.

The UK has been particularly stung by economic events over the past few years, seeing a far **weaker**

relative recovery from the pandemic. With a 19% YOY rise in UK millennials expecting their personal finances to get worse in the near future, they're clearly feeling the effects.

Another way to see this is by breaking millennials down by their home ownership status; those who own their home outright, those with a mortgage, and renters.


Pre-pandemic, financial confidence among these groups was fairly similar. Fast forward to Q1 2023, and the financial outlook among outright homeowners has now exceeded their

pre-pandemic levels, while those with a mortgage has dropped 19%, and for renters, 22%. Volatile interest rates mean that it's harder than ever to get on the ladder, while those on it feel like their position has become more precarious.

Seeing as financial wellbeing will directly influence spending behavior, it's in brands' interests to understand the financial challenges they may face. As consumers' financial confidence has decreased, brands may need to adjust their value propositions in order to respond to a more cost-conscious mindset.

The slowdown lowdown

Who's spending and what's trending in the "bad vibes" economy.

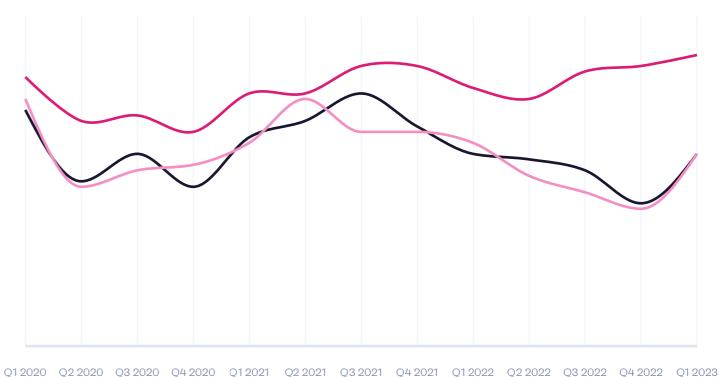


Step inside

The cost of living crisis has placed a burden on mortgage holders and renters

% of UK millennials in the following groups who say their personal finances will get better in the next 6 months





GWI Core Q1 2020-Q1 2023 (3) 10,396 outright home owners, 16,881 home owners with a mortgage & 14,324 renters in the UK born between 1983-1996

The makeup of millennials

Building bridges to tomorrow's America

Millennials hold stronger they'll want to help set new views about social issues standards for diversity and than the average American. Diversity, inclusion, and Gen Alpha. equal rights are more important to millennials than Gen The old saying "actions average to have attended a X or baby boomers, and 1 in 4 think traditional gender roles are outdated.

Various movements over the responsibility to protest if social issues allows brands years, from #metoo to the overturning of Roe v. Wade, have fueled support across a range of important social issues. Having grown up in the "size O" era of the 90s and early 00s, body inclusivity is a standout issue, as many millennials don't want to see unrealistic expectations return alongside retro trends. And as they raise families of their own,

equality, which will shape

speak louder than words" holds a lot of truth for them. Over half of US millennials say Americans have a

they feel something is unjust. While most choose to educate themselves about the issues at play, millennials are 64% more likely than protest in the last 6 months.

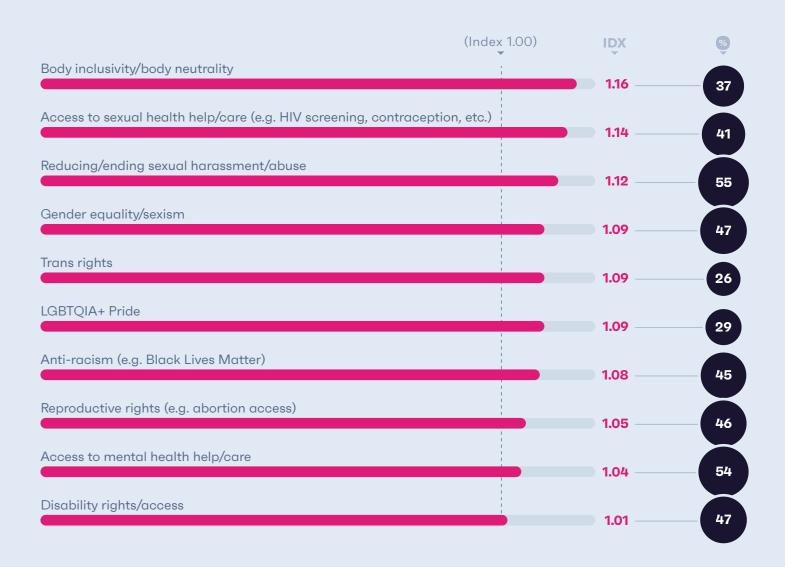
Understanding the views of millennial Americans on with millennials, it's even

to effectively engage with this influential demographic, differentiating themselves from competitors and driving a meaningful social impact. The word "values" is frequently mentioned when discussing how brands can win over consumers, and

of US millennials would boycott a brand or company for homophobic, racist, or transphobic behavior

Which social issues stand out most for US millennials?

% of US millennials who say the following issues/movements are important to them, sorted by top over-index



(F) GWI USA Plus Q1 2023

2741 American millennials aged 27-40

02 Entertainment & media

The millemial media landscape

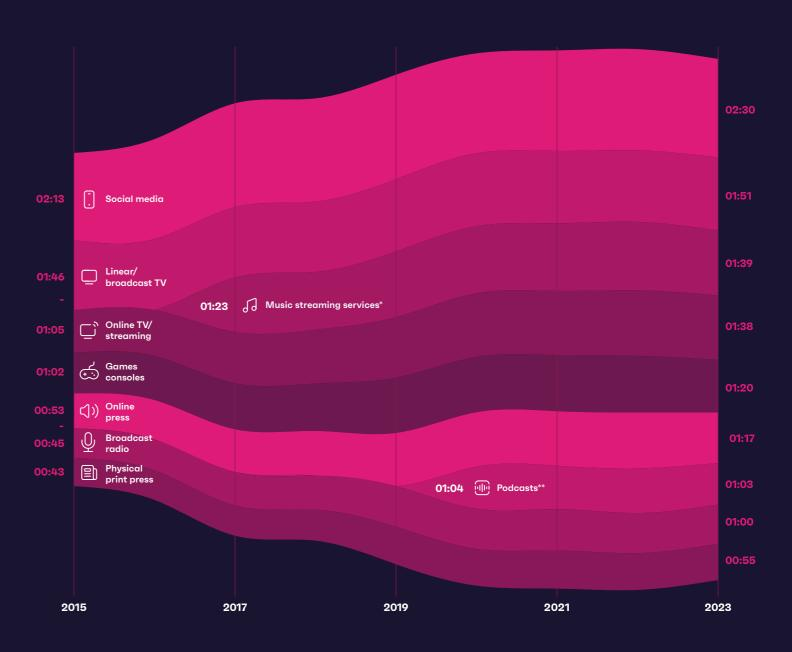
Average daily time spent on the following (hh:mm)



(B) GWI Core Q1 2015-Q1 2023 (average of all waves conducted between Q1 2015-Q1 2023)

23 1,666,513 millennials born between 1983-1996

*added in Q1 2017 | **added in Q1 2020



Pressing pause on information overload

Millennials were some of the earliest adopters of social media, so it's not surprising that they spend the majority of their online time on these platforms. As of Q1 2023, millennials spend 2h 30 mins on social media daily – 17 minutes more per day than they did in 2015. That's 39 minutes more than broadcast TV, the next highest media channel.

Social media is the first port of call for many millennials when it comes to getting their news and entertainment. But with so much information and platforms to engage with, are they getting burned out? Today, millennials' daily online time is actually lower than it was in 2015. Compare it to millennials' 2017 peak, and they're spending 48 minutes less per day online. It's a sign of a change in lifestyle, but also that millennials are taking a break from the digital world.

There's increasing competition for millennials' attention, at a time where their priorities are moving offline. Postpandemic, they're focusing more on real-world goals. When comparing their lives now to 2019, 77% of millennials say they're more conscious about their health and wellbeing, and 61% are more likely to be seeking out new hobbies.

Brands should recognize the motivations behind millennials' break from digital platforms, by doubling down on their desire for balance and wellness. This will involve promoting self-care and fostering genuine connections. Ultimately, it's possible that the modern "network effect" of platforms today (where the value of something comes from the people using it) is more about having a common talking point in real life, and many are being used as inspiration for offline activities like reading. With more millennials raising families and climbing the corporate ladder, it's unlikely we'll see a U-turn anytime soon.

The ultimate social media trends report
Go behind the screens to understand how to win consumers' attention



Get the full scoop

Time spent online has long passed its peak

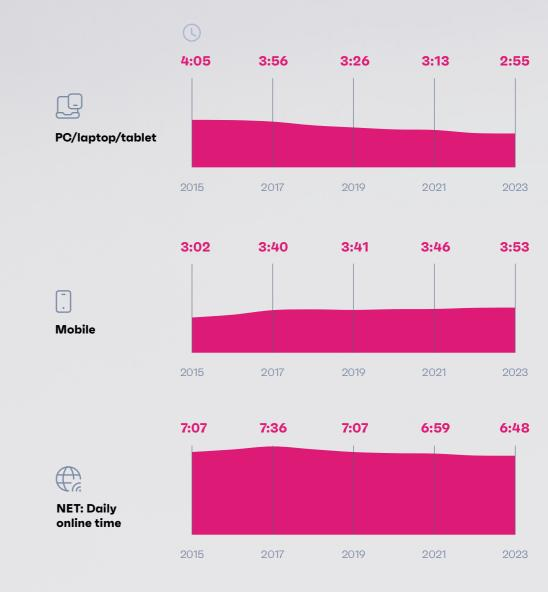
回

a

GWI Core Q1 2015-Q1 2023 (average of all waves conducted between Q1 2015-Q1 2023)

3,666,513 millennials born between 1983-1996

Average daily time spent online on the following (h:mm)



Entertainment & media

Like two peas in a pod(cast)

Podcasting is a booming industry – it's estimated that, by next year, it'll be worth **\$4 billion**. Millennials are spearheading this growth, as the generation who spend the most daily time listening to podcasts.

In fact, they're 16% more likely than the average consumer to say they spend at least two hours a day listening to podcasts. Not only are they spending more time listening than everyone else, they're also the most engaged, with millennial podcast listeners being the most likely to discover brands while tuned in.

When it comes to the genres that pique their interest, comedy, music, and TV & film are top of the list, but millennials' most distinctive podcast genres are parents and family, gaming, and technology.

of millennials say they find out

about new brands or products

through podcast ads

Podcasts often feature hosts or experts discussing topics in a conversational and authentic manner, which helps build trust with listeners. Due to the range of hosts and topics, brands have the opportunity to target a niche segment of engaged listeners, who identify with the brand values and target audience interests. For brands selling baby products, gaming, or tech, they could provide a unique way to get your brand noticed.

This provides an interesting insight into the millennial parent – painting them as on-the-move multitaskers. Our 2021 research showed that 22% of millennial workers report listening to podcasts while commuting, higher than Gen X (17%) and Gen Z (16%).



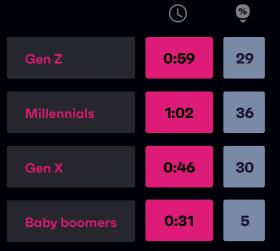
Millennials' relationship with podcasts is strong

al

(B) GWI Core Q1 2023

83 241,138 internet users aged 16-64

Average daily time spent listening to podcasts (h:mm), and the % in each group who listen to them



Comedy and music genres top millennials' podcast interests

(f) GWI Core Q1 2023 81,921 millennials aged 27-40 % of millennials who listen to the following genres of podcasts







Technology Food & drink





Sports Health & lifestyle History





18

• • • Fntertainment & media

11%

Rewind: the power of nostalgia

Nostalgia is a huge trend in the media space right now, with remakes and ing on the nostalgia train. remasters of popular films smashing box office records, allowing millennials to relive their childhoods as many seek a return to simpler times. and information overload, who can blame them?

in both entertainment and fashion. Gen Z are ditching smartphones for back on the scene, as consumers swap skinny jeans for baggy ones. But how are they nostalgic about?

Movies, music, and TV shows trigger nostalgia the most. It's why various Disney's revivals of **The Lion King**, **The** Little Mermaid, and Beauty and the

and gaming industries are also jump-

Whatever the media type, there's a success story driven by millennials. This could be a sign they're reflecting And with feelings of digital burnout back on the good times, especially as **crisis fatigue** sets in. Brands therefore don't always need to release a new product line. There are easy wins to These trends are coming full circle be had, especially if you've got strong legacy products or services.

dumb phones, and the Y2K trend is 59% of millennials like it when they see brands or companies use old ads or logos. Considering how much **nostalgic are millennials**, and what brands spend on advertising, it's likely there are opportunities to lean into the past, like McDonald's recently did when it dusted off its classic Grimace mascot, to massive success. To stay movie remakes are landing, such as in the mind of millennials, you don't need to reinvent the wheel; you can also tap into what made them con-**Beast** – just to name a few. The **music** nect with your brand in the first place.

[Nostalaia is] a twinge in your heart, far more powerful than memory alone

DON DRAPER. Mad Men (2007)

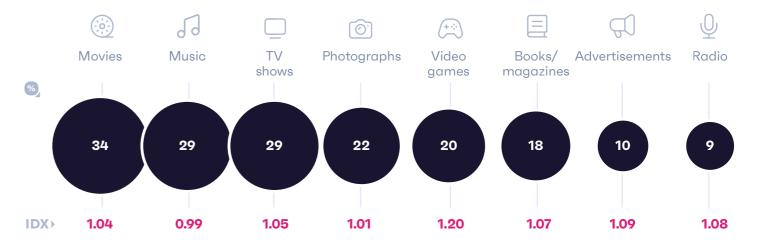


Millennials dre most



Movies and music drive nostalgia, but video games stand out most

% of millennials who feel nostalgic about the following types of media



The past is still present in millennials' minds

% of millennials who agree with the following statements

enjoy revivals of past media (i.e. a revival of a past TV show to present times)	
nere are too many "unoriginal" TV/movies (i.e. remakes, sequels)	







60 GWI Zeitgeist January 2023 😩 5,241 millennials aged 27-40 in 12 markets

The competitive edge: esports and streaming

Millennials are avid gamers. They spend an average of 1h 20 mins a day on games consoles, just as much time as Gen Z. But what makes them different is how, and why, they're gaming. Gen Z are the most likely generation to say they game to socialize with their friends or to escape from reality, but millennials stand out for wanting to compete online. The same goes for esports. Gen Z are more interested in it overall, but millennials are 31% more likely than the average gamer to be extremely interested.

Esports is a young industry, but millennials have seen it flourish. Competition winnings once were a drop in the ocean compared to traditional sports. but first place finishes now make millionaires of top gamers.

As a result, millennials' connection to esports is deep rooted. They're the most likely generation to engage in this space on a daily basis, and buy merchandise. And they're not slowing down either. The number of millennials playing League of Legends, by many metrics the world's top esport, has increased by 15% year-on-year.

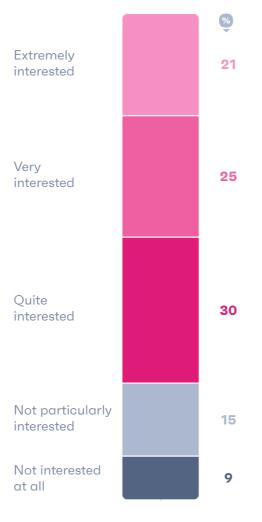
Esports, of course, goes hand-in-hand with streaming. The growth of esports in the 2010s aligned with the **growth** of Twitch. Millennials are the most

likely generation to stream themselves playing games, and to blog or vlog about the games they play. They also actively seek to insert themselves into the online gaming conversation.

Top gaming content creators like PewDiePie, Markiplier, and DanTDM are all millennials. They've grown through the inception of online gaming, and the following golden era of games. Games like Call of Duty and Minecraft gave birth to a new genre of online content, and with it, creators' careers. Millennials are at the forefront of creation in this sector, despite content also being largely consumed by their younger counterparts.

Esports interest is strong among millennial gamers

% of millennial gamers who are interested/uninterested in esports



Millennials are the most likely generation to livestream and vlog about games

% of millennial gamers who do the following













😩 10,080 millennial gamers aged 26-39

9

Trend in action

GenY

The trend on everyone's mind right now is Al. There have been many recent controversies around Al-generated art, with musicians, writers, and illustrators being some of the most-affected. But the millennial (Generation Y) perspective on this issue is more liberal than average. They're the most likely generation to be interested in seeing Al music, TV, and film, and are over 10% more likely than average to believe that Al tools should be able to imitate human art/music without legal concerns.

When it comes to using the tools themselves, millennials are the most likely generation to be very interested in using ChatGPT, and among those who use it, the most likely to find it very helpful.

In the workplace, many millennials see Al as an ally, rather than a threat. Millennials are 10% less likely than

average to say that AI will put jobs at risk, and are 12% more likely than average to believe it'll allow employees to save time on tasks.

This doesn't mean they're not cautious, though. Millennial ChatGPT users are 47% more likely than Gen Z to think the tool isn't reliable when used consistently, and are the most likely generation to support the kind of government intervention that the **EU** is looking to implement. Gen Z have jumped head-first into using Al, being the most likely generation to use it daily in the workplace, but millennials are comparatively slower to lean in.

Millennials will be at the forefront of Al innovations, as they're very open to what the technology has to offer, but they'd rather look before they leap.



Millennials are buying in to Al...

% of millennial ChatGPT users who agree with the following statements

I would consistently use ChatGPT over a search engine to help answer questions	٥	ınx
	78	1.14
I found myself chatting to ChatGPT like I would be to a live person (i.e. typing please and thank you)		
Tround myoon chatting to chattar rinker would be to a live percent (liet typing please and thank you)	74	1.17
I would pay for a premium version of ChatGPT		
	65	1.37
I'm concerned that ChatGPT is a biased tool		
	58	1.28
I could not tell the difference between a ChatGPT response and a human response		
	56	1.13
I don't think ChatGPT is a reliable tool that I can use consistently		
	54	1.24

...but they aren't without their concerns

% of millennials who agree with the following statements

Companies that create AI tools need to be transparent about how they are being developed	â Inx
	66 1.00
I'm comfortable using an Al integrated tool to buy a product/service	
	51 1.09
I trust AI tools to provide unbiased information/facts about a topic	
	49 1.1
I'm comfortable seeing ads when using Al tools	
	44 1.1









GWI Zeitgeist April 2023 (4,996 millennials aged 27-40 in 12 markets





GWI Zeitgeist February 2023 S51 millennial ChatGPT users aged 27-40 in 11 markets

Social media

Who's using what?


Millennials grew up using Facebook, and the platform has been a resilient part of their social media footprint since then. Unlike Gen Z, who use Instagram more, Facebook remains their most-used app, and also their favorite. Though, TikTok has captured more of their time in recent years.

TikTok has spearheaded the shortform content boom. The platform's creation and editing tools have made it even easier than ever to participate in viral trends – something millennials are 10% more likely than the average user to do. Still, Facebook remains comfortably ahead of TikTok when it comes to

playing favorites - but time will tell if it can stay in the lead for everyday use.

We can get an interesting look at how things might change down the line by looking at how younger and older millennials' favorite platforms compare. Those aged 27-33 prefer Instagram the most, while for 34-40s, it's WhatsApp. It's clear life stage has a part to play, which provides a staunch reminder that brands can't treat all millennials in the same way, even on social.

And for businesses, it's not just about what platforms each group's using, but also how well they adapt to each one.



Top 10 social media services for millennials

Ranked order of the top social media platforms, based on the % of millennials who use the following at least monthly, and the % change in users since Q1 2021



Favorite social media platforms for millennials

% of millennial social media users who say the following app is their favorite f Facebook 22 O Instagram 21 (C) WhatsApp 21 d TikTok 9 **₩** Twitter

Facebook Messenger

Telegram Messenger

Pinterest

Snapchat

LINE

GWI Core Q1 2021 & Q1 2023
435,584 millennials & 68,977 millennial social media users outside China aged 27-40

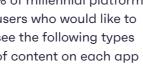
social vibe map

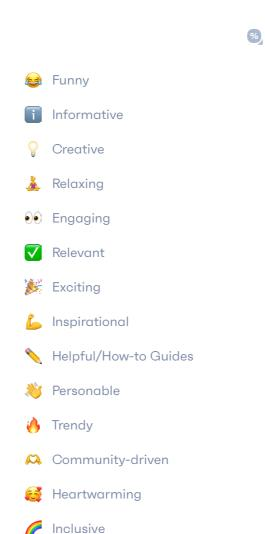
What vibe millennials want on each social platform

GWI Zeitgeist April 2023

3,937 millennials aged 27-40 in 11 markets

% of millennial platform users who would like to see the following types of content on each app





f	O		in	•	*	4	7	>
Facebook	Instagram	Discord	LinkedIn	Reddit	Snapchat	TikTok	Twitter	YouTube
43	49	34	15	34	42	58	33	51
40	41	40	60	56	30	34	51	51
37	44	35	32	39	39	46	32	46
34	36	29	18	22	37	39	26	41
33	35	38	29	39	33	33	33	39
33	32	34	39	44	27	26	35	36
31	35	28	23	27	34	38	28	40
30	36	24	37	29	26	32	29	38
27	27	28	36	39	22	27	26	43
27	25	26	25	26	30	25	24	26
24	36	24	20	27	34	35	29	30
23	17	44	31	37	21	16	25	19
23	21	21	14	21	23	23	18	25
21	22	32	25	25	22	20	22	23

Social media

Capturing the right mood

isn't the way to go. Learn what users could be branded "cringe". on different platforms are looking for, and you'll be better placed to engage If you really want to engage with milwith them.

various younger audiences. Some of the many also want to see.

Every platform has its own unique vibe. most successful brands on social media One might offer a feature that another are the ones who can tell a good joke – or doesn't, and there's a specific reason know **how to take one**. Read the room millennials log on to the platforms they before you post though. Millennials, like do. Brands need to remember that, any generation, have their own unique when it comes to social media mar-sense of humor, and a lot's changed keting, a one-size-fits-all approach in recent years. Get it wrong and you

lennials, it helps to be exciting. Across 9 platforms, they're more likely than aver-The best place to start is by leaning into age to want this kind of material. That humor. Millennials don't necessarily means keeping up-to-date with what's stand out for liking this content, but it's happening, including what's trendy and popular on most platforms and among relevant – which are content qualities



What do you meme?

"Talk to a man in a language he understands, that goes to his head. If you talk to him in his own language, that goes to his heart." Nelson Mandela probably wasn't talking about memes, gifs, and emojis here - but the message still applies. If you want to engage with millennials (or any generation) online, you need to understand how they communicate.

Let's start with memes. Millennials Then there's emojis: the little images actually **beat Gen Z** for saying they find memes funny, but they're also a emotion in an otherwise mundane

means of helping them process certain emotions, or even express ideas they'd normally struggle to get across. They're a language of their own, one that's enabled people to tell jokes, but also talk about **difficult subjects**. To that end, any brand can get involved, so it's worth keeping tabs on trending meme formats. Just don't force it; attempts to fit in can sometimes backfire.

that, like memes, help people convey

post, message, or comment. While Gen Z are more likely to use emojis every day, millennials are actually more confident in understanding the meaning behind them - they're ahead of all other generations, in fact. Some are easier to understand than others. but it's also a case of each generation using them for different reasons. Brands don't have to be emoji-fluent, they just need to be clear on the ones they're engaging with.

Memes are a key way millennials express themselves

% of millennials, who've done something meme-related in the last week, who agree with the following statements

I find memes funny

Memes help me process certain emotions

I sometimes refer to memes in real life situations/offline

Memes help me express ideas I would normally struggle to communicate



@ GWI Zeitgeist September 2022 3,656 millennials aged 27-40 who've done something meme-related in the last week in 12 markets



Social media

Influencing a generation

As early users of social media, millennials were some of the first consumers to be exposed to influencer marketing. Despite concerns around **misinformation**, millennials are very receptive to influencers – 80% trust them (to any extent), and they're 15% more likely than the average consumer to trust them completely.

They're the most likely generation to believe that influencers are knowledgeable about the products they promote. This translates into purchase behavior, too. Millennials are 13% more likely than average to purchase a product recommended by influencers.

While this is all good news for brands who lean on these tactics, this space isn't without its challenges.

De-influencing made headlines in early 2023, when social creators

advised people against buying certain products or recommended cheaper alternatives. The backlash against **overconsumption**, growing financial pressures, and the need for more **authentic content** were driving forces behind the trend. But, de-influencing is still influencing – just with a different slant.

Despite this trend, over 1 in 3 millennials say influencer recommendations are more trustworthy than regular ads. And the number of millennial social media users following influencer accounts has grown since 2020. Brands wanting to capitalize on influencers should just be wary about selecting the right partners. As more markets step up their measures to address **misinformation**, it's vital for brands to find the right fit and ensure any partnership aligns with their brand values.

Social media use by generation



Download now

Millennials place a lot of trust in influencers

% of millennials who say they trust/don't trust product/brand recommendations made by social media influencers



Measuring the influencer impact

% of millennials who agree with the following statements

GWI Zeitgeist March 2023 3,700 millennials aged 27-40 in 12 markets

Influencer recommendations are more engaging than regular ads	%
I'm likely to purchase a product recommended by influencers	49
I follow influencers who regularly promote products/brands	45
I'm happy with the volume of promoted products/brands I see from influencers	41
Influencers are knowledgeable about the products they recommend	40
Recommendations from influencers are more informative than from celebrities	40
Influencer recommendations are more trustworthy than regular ads	36

Social media

04 How to engage millennials

Vlogs (blogs

recorded in

video form)

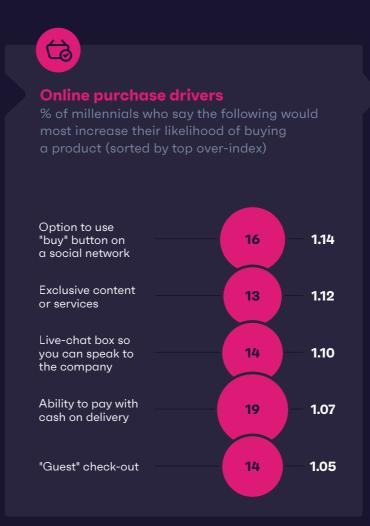
The purchase journey mapped out





14

1.10







■ ■ ● How to engage millennials

What do millennials want from brands?


For millennials, reliability is king. In times of an economic slowdown, especially when brand loyalty is tested, consumers are looking for ways to get value beyond cost. Nearly half of millennials are loyal to the brands they like, so if brands have good suppliers and can manage quality control on the products they provide, this will likely go a long way - creating valuable advocates at a time when trust is crucial.

They can take this further by supporting consumers post-purchase too. Millennials are 10% more likely than average to cite a live-chat feature as a purchase driver, and the number one thing they expect from brands is to listen to feedback. Being on-hand to deal with any questions they may have is a simple and effective way of earning those all-important repeat customers.

There's also social responsibility to be aware of. When money gets tight, it's easy for consumers to see sustainability as a "luxury problem", and our data backs this up. Since Q4 2020, the number of millennials who say being financially secure is important to them has barely changed, while the number who say this about helping others or the environment has fallen 5%. That doesn't mean businesses should put DE&I on the back burner though; it's the time to **do the opposite**. Younger audiences are looking to brands to offer diverse workplaces, as well as double down on their social and eco commitments. Times are tough, but companies can do lasting damage if they let their values slip.

From awareness to action

When it comes to social issues and sustainability. consumers want three things: transparency. accountability, and brand responsibility.



Get the story

Brand qualities

% of millennials who want

brand	is to be the followin	g
		%
151	Reliable	53
-;\@:(-	Innovative	43
(1)	Smart	43
0	Authentic	42
Jm	Trendy/cool	29
	Exclusive	26
	Young	24
0	Funny	24
♦ ⁺ + ♦	Bold	22
°~	Traditional	18

Brand actions	16
% of millennials who say brands should do the following	
Listen to customer feedback	% 40
Be socially responsible	40
Be eco-friendly	39













(a) (b) GWI Core Q1 2023 (c) 81,921 millennials aged 27-40

Analyzing the millennial budget

Financial strain doesn't mean an absolute block on spending; consumers often prioritize their spending and make money-saving swaps to free up room for little treats. This pattern is known as the "lipstick effect", but it can apply to any product.

Luxuries come out on top when looking at what consumers would spend less on further down the road. Think along the lines of expensive, often status-enhancing, products that consumers are more comfortable buying when times are good. That

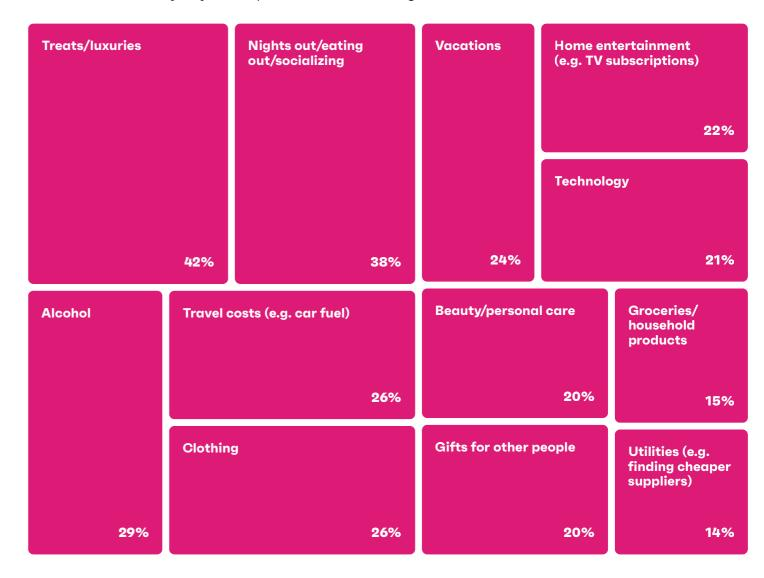
includes the likes of sunglasses, jewelry, or wristwatches, all products that fewer consumers are purchasing wave-on-wave. Millennials are no different; 42% expect to spend less on treats/luxuries, and the number who purchased any personal items in the last 3-6 months has fallen 8% since 2018.

But brands in these sectors can still thrive, especially by targeting this generation. In fact, our data reveals that millennials are tied with Gen Z as the most likely to say they're spending more than they were in 2022, and they're also the most likely to make luxury purchases in general.

Something that millennials are willing to make a little wiggle room for is travel. Vacations are a big purchase, but there are several everyday items that millennials would sooner slash from their budgets. In the last wave alone, we've seen a 22% rise in millennials planning to purchase vacations abroad, and a 15% rise in those planning to buy domestic ones; a welcome relief from trying times.

Where millennials prioritize their cost-cutting

% of millennials who say they would spend less on the following in the future







GWI Zeitgeist January 2023



5,241 millennials aged 27-40 in 12 markets



Live shopping experiences in APAC

On the whole, millennials are more **fray** as consumers watch influencers livestreams than any other generahow popular an activity – and opportunity – it really is. Of the top 10 markets for watching livestreams online or on social media. 5 of them are in APAC.

With social media already a key part of millennials' purchase journey, livestreaming is well-placed to support their preference for content and entertainment. Not to mention the ever-increasing popularity of videos on social media – the effects of which have already been felt in the world of ecommerce.

It's a match made in heaven for some sectors, particularly luxury. In China, brands like Tom Ford, Tommy Hilfiger, and Michael Kors have joined the

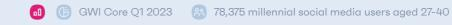
likely to use social media to watch talk about their purchases and provide detailed insight into the products. It tion, but you have to cast your eye on gives influencers more control, but this APAC markets to get a sense of just means more avenues for creativity like the "quiet-selling" trend in China, where influencers depart from the often fast-paced, dialogue-heavy format of traditional ecommerce livestreams.

of millennial TikTokers in APAC say they've watched a livestream on the app in the last month, up 17% since Q4 2020

Millennials in APAC lead the way for livestreams

% of millennial social media users in the following markets who use social media to watch livestreams





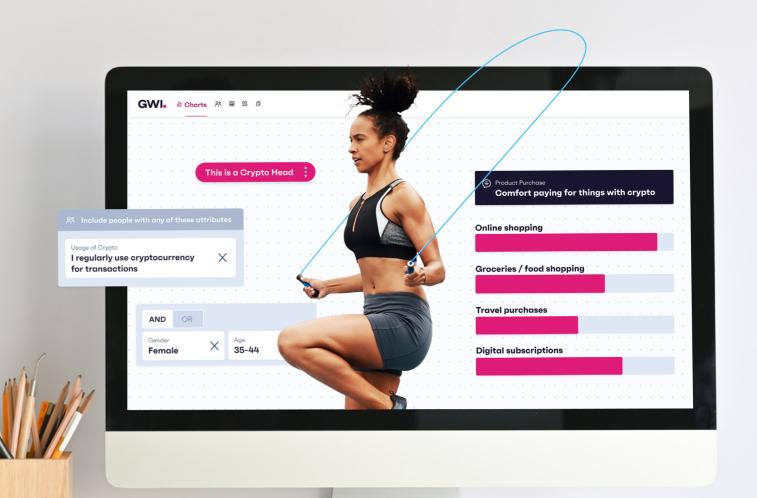
How to engage millennials

Your audience is in our platform

Our platform gives you instant access to the answers you're missing. With consistent audience research that's run worldwide, this is your window into their world – through a global and local lens.



Book a demo



Appendix

- What best describes your marital status? (Married)
 How many children do you have? Are either you or your partner currently expecting a child? What is your current working status? Which of these best describes your role?
- Which of these things are you interested in?
- In the next 6 months, how do you think the following will change? (My personal finances will get better)
- Which of the following issues/movements are important to you?

- On an average day, how long do you spend on the following?
- On an average day, how long do you spend on the following?
- On an average day, how long do you spend listening to podcasts? Which are your preferred types of podcasts?
- What type of media do you feel nostalgic for, if at all? •
 To what extent do you agree or disagree with the following statements?
- How interested are you in esports? Thinking about

- gaming, which of these things do you do?
- To what extent do you agree or disagree with the following statements?
- How often do you visit or use these services? Which of these would you say is your favorite?
- Which of the following describes the type of content you would like to see on the following platforms?
- To what extent do you agree or disagree with the following statements? How

- often do you use emojis, if at all?
- How much do you trust product/brand recommendations made by social media influencers? Thinking about social media influencers, to what extent do you agree or disagree with the following?
- How do you typically find out about new brands and products? Which of the following online sources do you mainly use when you are actively looking for more information about brands, products, or

- services? When shopping online, which of these features would most increase your likelihood of buying a product? What would most motivate you to promote your favorite brand online?
- Which of these do you want brands to be? Which of these things do you want brands to do?
- Thinking ahead, which of these would you spend less on?
- What are your main reasons for using social media? (Watching livestreams)

Notes on methodology

Introduction

All figures in this report are research among internet Please note that our figthe online populations of each market, not its total population.

Our research

Each year, GWI interviews over 970,000 internet users aged 16-64 across 52 markets. Respondents a wide range of questions about their lives, lifestyles source these respondnumber of industry-leading panel providers. Each tertiary education. respondent who takes a GWI survey is assigned a

unique and persistent identifier regardless of the site/ panel to which they belong drawn from GWI's online and no respondent can sources, including the participate in our survey users aged 16-64 or 16+. more than once a year (with the exception of interures are representative of net users in Egypt, Saudi Arabia and the UAE, where respondents are allowed to complete the survey at 6-month intervals).

Our quotas

To ensure that our research is reflective of the online population in each market, complete an online gues- we set appropriate guotas tionnaire that asks them on age, gender and education – meaning that we interview representative and digital behaviors. We numbers of men vs women, age and educational of 16-24s, 25-34s, 35-44s, ents in partnership with a 45-54s and 55-64s, and of people with secondary vs

To do this, we conduct research across a range of international and national World Bank, the ITU, the International Labour Organization, the CIA Factbook, Eurostat, the US Bureau of Labor Statistics as well as a range of national statistics sources. government departments and other credible and robust third-party sources.

This research is also used to calculate the "weight" of each respondent; that is, approximately how many people (of the same gender, attainment) are represented by their responses.

Sample size by market

This report draws insights from GWI's O1 2023 wave of research across 52 markets, with a global sample of 81,921 millennials.

•	Argentina	599	<u></u>	Malaysia	1,678
F	Australia	2,681	(•)	Mexico	1,928
	Austria	652	*	Morocco	310
	Belgium	567		Netherlands	710
	Brazil	3,238	<u> </u>	New Zealand	594
	Bulgaria	396		Nigeria	320
(+)	Canada	1,974	+	Norway	399
4	Chile	478		Philippines	1,491
*>	China	9,850		Poland	1,109
	Colombia	1,383	•	Portugal	668
	Czech Republic	379		Romania	393
1	Denmark	422		Russia	1,479
•	Egypt	696	BE98839	Saudi Arabia	835
	France	2,891	©	Singapore	1,177
	Germany	3,024	>	South Africa	705
*	Ghana	339		South Korea	655
	Greece	369		Spain	2,839
*	Hong Kong	694		Sweden	793
	Hungary	399	0	Switzerland	481
®	India	5,839		Taiwan	902
	Indonesia	2,472		Thailand	1,638
	Ireland	449	C*	Turkey	754
*	Israel	499	C	UAE	1,006
	Italy	2,752		UK	3,172
•	Japan	2,789	#	USA	8,274
•	Kenya	363	*	Vietnam	1,417

Mobile survey respondents

From Q1 2017 on, GWI has offered our Core survey on mobile. This allows us to survey internet users who prefer using a mobile or are mobile-only (who use do not use or own any other device). Mobile respondents complete a shorter version of our Core survey, answering 50 questions, all carefully adapted to be compatible with mobile screens.

Please note that the sample sizes presented in the charts throughout this report may differ as some will include both mobile and PC/laptop/tablet respondents and others will include only respondents who completed GWI's Core survey via PC/laptop/ tablet. For more details on our methodology for mobile surveys etration rates can vary

and the questions asked to mobile respondents, please download this document.

Internet penetration rates: GWI versus ITU figures

a mobile to get online but As GWI's Core Research is conducted among 16-64 year-olds, we supplement the internet penetration forecasts for a country's total population (reproduced right) with internet penetration forecasts for 16-64s specifically. Forecasts for 16-64s will be higher than our forecasts for total population, since 16-64s are the most likely age groups to be using the internet.

Internet penetration rates across **GWI's markets**

Because internet pen-

significantly between coun- users will be young, urban, tries (from a high of 90%+ in parts of Europe and North America to lows of around 20% in parts of APAC), the nature of our samples is impacted accordingly.

Where a market has a high internet penetration rate, its online population will be relatively similar to its total population and hence we will see good representation across all age, gender and education breaks. This is typically the case in North America, much of Europe and places in APAC such as Japan and Australia.

Where a market has a medium to low internet penetration, its online population can be very different to its total population; broadly speaking, the lower the country's overall internet penetration rate, the more likely it is that its internet affluent and educated. In some Middle Eastern, African and Asian countries (e.g. India, Indonesia), we would also expect a gender-based skew towards males. Generally, younger internet users are more active and engaged with a lot of the behaviors and services tracked by GWI, which means % scores will typically be higher in low-to-medium-penetration markets.

		7.0		
•	Argentina	93	<u></u>	M
N .:	Australia	99	(•)	M
	Austria	96	*	M
	Belgium	98		Ne
\$	Brazil	91	(S)	Ne
	Bulgaria	90		Ni
(+)	Canada	99	+	No
1	Chile	92	>	Ph
	China	79		Po
	Colombia	83	•	Po
	Czech Republic	97		Ro
	Denmark	100		Rι
•	Egypt	70	DESIRED	Sc
	France	97	(:	Siı
	Germany	97		Sc
*	Ghana	64		Sc
	Greece	92		Sp
*	Hong Kong	100		Sv
	Hungary	96	•	Sv
•	India	48		Ta
	Indonesia	70	•	Th
	Ireland	98	C•	Tu
\$	Israel	96		UA
	Italy	92		Uł
•	Japan	97	#	US
	Kenya	69	•	√i

	<u>%</u>		
Argentina	93	Malaysia	96
Australia	99	Mexico	85
Austria	96	Morocco	89
Belgium	98	Netherlands	97
Brazil	91	New Zealand	98
Bulgaria	90	Nigeria	70
Canada	99	Norway	100
Chile	92	Philippines	78
China	79	Poland	95
Colombia	83	Portugal	92
Czech Republic	97	Romania	94
Denmark	100	Russia	97
Egypt	70	Saudi Arabia	94
France	97	Singapore	99
Germany	97	South Africa	81
Ghana	64	💸 South Korea	100
Greece	92	Spain	98
Hong Kong	100	Sweden	99
Hungary	96	Switzerland	99
India	48	Taiwan	97
Indonesia	70	Thailand	85
Ireland	98	• Turkey	90
Israel	96	UAE	99
Italy	92	UK	99
Japan	97	U SA	93
Kenya	69	Vietnam V	78

Get in touch



MATT SMITH
TRENDS MANAGER
msmith@gwi.com



TOM MORRIS
TRENDS MANAGER
tmorris@gwi.com



TOM HEDGES
SENIOR TRENDS ANALYST
thedges@gwi.com



CHASE BUCKLE
VP, TRENDS
chase@gwi.com

